SG032/PG029 | 5.4L | 40 kVA

INDUSTRIAL SPARK-IGNITED GENERATOR SET

Generac International Products

Standby Power Rating - SG032 40 kVA, 32 kW, 50 Hz

Prime Power Rating - SG029 36 kVA, 29 kW, 50 Hz



GENERAC

INDUSTRIAL

Codes and Standards

Not all codes and standards apply to all configurations. Contact factory for details.



BS5514 and DIN 6271



SAE J1349

NFPA 37, 70, 99, 110



NEC700, 701, 702, 708



ISO 3046, 7637, 8528, 9001

NEMA ICS10, MG1, 250, ICS6, AB1



ANSI C62.41

Powering Ahead

Generac ensures superior quality by designing and manufacturing most of its generator components, such as alternators, enclosures, control systems and communications software. Generac also makes its own spark-ignited engines, and you'll find them on every Generac gaseous-fueled generator. We engineer and manufacture them from the block up — all at our facilities throughout Wisconsin. Applying natural gas and LP-fueled engines to generators requires advanced engineering expertise to ensure reliability, durability and necessary performance. By designing specifically for these dry, hotter-burning fuels, the engines last longer and require less maintenance. Building our own engines also means we control every step of the supply chain and delivery process, so you benefit from single-source responsibility.

Plus, Generac Industrial Power's distribution network provides all parts and service so you don't have to deal with third-party suppliers. It all leads to a positive owner experience and higher confidence level. Generac spark-ignited engines give you more options in commercial and industrial generator applications as well as extended run time from utility-supplied natural gas. Generac International Products

STANDARD FEATURES

ENGINE SYSTEM

- Oil Drain Extension
- Heavy Duty Air Cleaner
- Fan Guard
- Stainless Steel Flexible Exhaust Connection
- Factory Filled Oil and Coolant
- Radiator Duct Adapter (Open Set Only)
- Critical Exhaust Silencer (Enclosed Only)

Fuel System

- Fuel Line NPT Connection
- Primary and Secondary Fuel Shutoff

Cooling System

- Closed Coolant Recovery System
- UV/Ozone Resistant Hoses
- Factory-Installed Radiator
- 50/50 Ethylene Glycol Antifreeze

Electrical System

- Battery Charging Alternator
- Battery Cables
- Battery Tray
- Rubber-Booted Engine Electrical Connections
- Solenoid Activated Starter Motor

ALTERNATOR SYSTEM

- GENprotect[™]
- Class H Insulation Material
- 2/3 Pitch
- Skewed Stator
- Brushless Excitation
- Sealed Bearing
- Amortisseur Winding
- Full Load Capacity Alternator

GENERATOR SET

GENERAC

- Internal Genset Vibration Isolation
- Separation of Circuits-High/Low Voltage

INDUSTRIAL

- Separation of Circuits-Multiple Breakers
- Wrapped Exhaust Piping (Enclosed Only)
- Standard Factory Testing
- 2 Year Limited Warranty (Standby Rated Units)
- 1 Year Limited Warranty (Prime Rated Units)
- Silencer Mounted in the Discharge Hood (Enclosed Only)

ENCLOSURE (If Selected)

- Rust-Proof Fasteners with Nylon Washers to Protect Finish
- High Performance Sound-Absorbing Material (Sound Attenuation Enclosures)
- Gasketed Doors
- Stamped Air-Intake Louvers
- Upward Facing Discharge Hoods (Radiator and Exhaust)
- Stainless Steel Lift Off Door Hinges
- Stainless Steel Lockable Handles
- RhinoCoat[™]-Textured Polyester Powder Coat Paint

CONTROL SYSTEM



Digital H Control Panel—Dual 4x20 Display

Program Functions

- Programmable Crank Limiter
- 7-Day Programmable Exerciser
- Special Applications Programmable Logic Controller
- RS-232/485 Communications
- All Phase Sensing Digital Voltage Regulator
- 2-Wire Start Capability
- Date/Time Fault History (Event Log)
- Isochronous Governor Control
- Waterproof/Sealed Connectors
- Audible Alarms and Shutdowns
- Not in Auto (Flashing Light)

- Auto/Off/Manual Switch
- E-Stop (Red Mushroom-Type)
- NFPA110 Level I and II (Programmable)
- Customizable Alarms, Warnings, and Events
- Modbus[®] Protocol
- Predictive Maintenance Algorithm
- Sealed Boards
- Password Parameter Adjustment Protection
- Single Point Ground
- 16 Channel Remote Trending
- 0.2 msec High Speed Remote Trending
- Alarm Information Automatically Annunciated on the Display

Full System Status Display

- Power Output (kW)
- Power Factor
- kW Hours, Total, and Last Run
- Real/Reactive/Apparent Power
- All Phase AC Voltage
- All Phase Currents
- Oil Pressure
- Coolant Temperature
- Coolant Level

- Engine Speed
- Battery Voltage
- Frequency

Alarms and Warnings

- Oil Pressure
- Coolant Temperature
- Coolant Level
- Low Fuel Pressure
- Engine Overspeed

Alarms and Warnings

Battery Voltage

•

• Alarms and Warnings Time and Date Stamped

Snap Shots of Key Operation Parameters During

Alarms and Warnings Spelled Out (No Alarm Codes)

50 Hz SPEC SHEET

2 of 6

INDUSTRIAL SPARK-IGNITED GENERATOR SET

Generac International Products

CONFIGURABLE OPTIONS

ENGINE SYSTEM

- Engine Coolant Heater
- Air Filter Restriction Indicator
- Flexible Fuel Line
- Fan and Belt Guards
- Baseframe Cover/Rodent Guard
- Oil Temperature Sender
- Stone Guard (Open Set Only)
- Critical Exhaust Silencer (Open Set Only)

ELECTRICAL SYSTEM

10A Battery Charger

ALTERNATOR SYSTEM

- Alternator Upsizing
- Anti-Condensation Heater
- Tropical Coating
- Permanent Magnet Excitation

CIRCUIT BREAKER OPTIONS

- Main Line Circuit Breaker
- 2nd Main Line Circuit Breaker

ENGINEERED OPTIONS

ENGINE SYSTEM

- Coolant Heater Ball Valves
- Fluid Containment Pan

ALTERNATOR SYSTEM

○ 3rd Breaker System

CONTROL SYSTEM

- Spare Inputs (x4) / Outputs (x4)
- Battery Disconnect Switch

- Shunt Trip and Auxiliary Contact
- $\,\circ\,\,$ Electronic Trip Breaker

GENERATOR SET

- Extended Factory Testing (3-Phase Only)
- $\,\circ\,\,$ Pad Vibration Isolators

ENCLOSURE

- Weather Protected Enclosure
- Level 1 Sound Attenuation
- Level 2 Sound Attenuation
- Steel Enclosure
- Aluminum Enclosure
- Up to 200 MPH Wind Load Rating (Contact Factory for Availability)
- AC/DC Enclosure Lighting Kit
- Door Alarm Switch

CONTROL SYSTEM

- NFPA 110 Compliant 21-Light Remote Annunciator
- Remote Relay Assembly (8 or 16)
- Oil Temperature Sender with Indication Alarm
- Remote E-Stop (Break Glass-Type, Surface Mount)
- Remote E-Stop (Red Mushroom-Type, Surface Mount)
- Remote E-Stop (Red Mushroom-Type, Flush Mount)
- Remote Communication Modem
- 10A Engine Run Relay

GENERATOR SET

- Special Testing
- Battery Box

3 of 6





Generac International Products

APPLICATION AND ENGINEERING DATA

ENGINE SPECIFICATIONS

General

Make	Generac	
Cylinder #	8	
Туре	V	
Displacement - L (in ³)	5.4 (329.53)	
Bore - mm (in)	90.17 (3.55)	
Stroke - mm (in)	105.992 (4.17)	
Compression Ratio	9.0:1	
Intake Air Method	Naturally Aspirated	
Number of Main Bearings	4	
Connecting Rods	Forged Steel	
Cylinder Head Type	Aluminum	
Cylinder Liners	No	
Ignition	Single Fire	
Piston Type	Aluminum Alloy	
Crankshaft Type	Nodular Iron	
Lifter Type	Hydraulic	
Intake Valve Material	Steel Alloy	
Exhaust Valve Material	Hardened Steel	
Hardened Valve Seats	Yes	

Cooling System

Cooling System Type	Pressurized Closed
Fan Type	Pusher
Fan Speed - RPM	1,789
Fan Diameter - mm (in)	508 (20)

Fuel System

Fuel Type	Natural Gas, Propane Vapor
Carburetor	Down Draft
Secondary Fuel Regulator	Standard
Fuel Shut Off Solenoid	Standard
Operating Fuel Pressure - kPa (in H ₂ 0)	2.0 - 3.5 (8 - 14)

Engine Electrical System

System Voltage	12 VDC
Battery Charger Alternator	Standard
Battery Size	See Battery Index 0161970SBY
Battery Voltage	12 VDC
Ground Polarity	Negative

Engine Governing

Governor	Electronic
Frequency Regulation (Steady State)	±0.25%
Lubrication System	

Oil Pump Type	Gear
Oil Filter Type	Full-Flow Spin-On Cartridge
Crankcase Capacity - L (qt)	5.7 (6)

ALTERNATOR SPECIFICATIONS

Standard Model	R0032124Y21
Poles	4
Field Type	Revolving
Insulation Class - Rotor	Н
Insulation Class - Stator	Н
Total Harmonic Distortion	<5% (3-Phase)
Telephone Interference Factor (TIF)	<50

Standard Excitation	Synchronous Brushless
Bearings	Sealed Ball
Coupling	Direct via Flexible Disc
Prototype Short Circuit Test	Yes
Voltage Regulator Type	Full Digital
Number of Sensed Phases	All
Regulation Accuracy (Steady State)	±0.25%

50 Hz SPEC SHEET



Generac International Products

OPERATING DATA

POWER RATINGS—Natural Gas/Propane Vapor

	Standby		Prime	
Single-Phase 110/220 VAC @1.0pf	32 kVA/32 kW	Amps: 146	29 kVA/29 kW	Amps: 132
Three-Phase 231/400 VAC @0.8pf	40 kVA/32 kW	Amps: 58	36 kVA/29 kW	Amps: 52

MOTOR STARTING CAPABILITIES (skVA)

skVA vs. Voltage Dip				
110/220_1PH	30%	230/400_3PH	30%	
Contact Factory	Contact Factory	R0032124Y21	63	
Contact Factory	Contact Factory	R0040124Y21	82	
Contact Factory	Contact Factory	R0048124Y21	104	
Contact Factory	Contact Factory	R0064124Y21	146	
Contact Factory	Contact Factory	R0080124Y21	247	
Contact Factory	Contact Factory	R0104124Y21	273	

FUEL CONSUMPTION RATES*

Natural Gas - m ³ /hr (ft ³ /hr)		Propane Vapor - m ³ /hr (ft ³ /hr)			
Percent Load	Standby	Prime	Percent Load	Standby	Prime
25%	6.5 (231)	5.9 (208)	25%	2.2 (77)	2.0 (69)
50%	11.2 (395)	10.1 (356)	50%	3.7 (132)	3.3 (119)
75%	15.1 (534)	13.6 (481)	75%	5.0 (178)	4.5 (160)
100%	18.7 (659)	16.8 (593)	100%	6.2 (220)	5.6 (198)

 * Fuel supply installation must accommodate fuel consumption rates at 100% load.

COOLING

		Standby	Prime
Air Flow (Air Flow Across Radiator)	m ³ /min (cfm)	55.8 (1,968)	55.8 (1,968)
Coolant Flow	Lpm (gpm)	117 (31)	117 (31)
Coolant System Capacity	L (gal)	11.36 (3)	11.36 (3)
Heat Rejection to Coolant	BTU/hr (kW)	136,950 (40)	113,370 (33)
Maximum Operating Ambient Temperature	°C (°F)	50 (122)	50 (122)
Maximum Operating Ambient Temperature (Before Derate)		See Bulletin No	o. 019927ASSD
Maximum Radiator Backpressure	kPa (in H ₂ O)	0.12 (0.5)	0.12 (0.5)

COMBUSTION AIR REQUIREMENTS

	Standby	Prime
Flow at Rated Power m ³ /min (cfm)	2.1 (74)	2.0 (70)

ENGINE

		Standby	Prime			Standby	Prime
Rated Engine Speed	RPM	1,500	1,500	Exhaust Flow (Rated Output)	m ³ /min (cfm)	6.4 (227)	6.0 (213)
Horsepower at Rated kW**	hp	50	40	Maximum Exhaust Backpressure	kPa (inHg)	5.1 (1.5)	5.1 (1.5)
Piston Speed	m/min (ft/min)	318 (1,042)	318 (1,042)	Exhaust Temp (Rated Output - Post Silencer)	°C (°F)	473 (883)	433 (812)
BMEP	kPa (psi)	552 (80)	531 (77)				

** Refer to "Emissions Data Sheet" for maximum bHP for EPA and SCAQMD permitting purposes.

Deration – Operational characteristics consider maximum ambient conditions. Derate factors may apply under atypical site conditions.

Please contact a Generac Power Systems Industrial Dealer for additional details. All performance ratings in accordance with ISO3046, BS5514, ISO8528, and DIN6271 standards. Standby - See Bulletin 0187500SSB

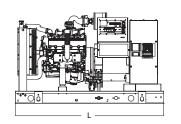
Prime - See Bulletin 0187510SSB

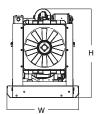
5 of 6

INDUSTRIAL SPARK-IGNITED GENERATOR SET

Generac International Products

DIMENSIONS AND WEIGHTS*

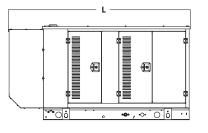




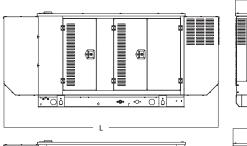


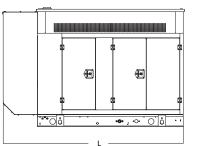
Weight - kg (lbs)

1,930 (76.0) x 950 (37.4) x 1,176 (46.3) 1,051 (2,318)

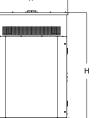












* All measurements are approximate and for estimation purposes only.

YOUR FACTORY RECOGNIZED GENERAC INDUSTRIAL DEALER

Specification characteristics may change without notice. Please contact a Generac Power Systems Industrial Dealer for detailed installation drawings.

WEATHER PROTECTED ENCLOSURE			
L x W x H - mm (in)	2,409 (94.8) x 965 (38.0) x 1,258 (49.5)		
Weight - kg (lbs)	Steel: 1,251 (2,697) Aluminum: 1,150 (2,536)		

LEVEL 1 ACOUSTIC ENCLOSURE

L	. x W x H - mm (in)	2,857 (112.5) x 965 (38.0) x 1,258 (49.5)
V	Veight - kg (lbs)	Steel: 1,287 (2,838) Aluminum: 1,166 (2,570)

LEVEL 2 ACOUSTIC ENCLOSURE

L x W x H - mm (in)	2,409 (94.8) x 965 (38.0) x 1,574 (62.0)
Weight - kg (lbs)	Steel: 1,356 (2,990) Aluminum: 1,196 (2,636)