# SG028/PG025 | 5.4L | 35 kVA

INDUSTRIAL SPARK-IGNITED GENERATOR SET

Generac International Products

Standby Power Rating - SG028 35 kVA, 28 kW, 50 Hz

Prime Power Rating - PG025 32 kVA, 25 kW, 50 Hz



GENERAC

INDUSTRIAL

# **Codes and Standards**

Generac products are designed to the following standards:



BS5514 and DIN 6271



SAE J1349



NFPA 37, 70, 99, 110



NEC700, 701, 702, 708



ISO 3046, 7637, 8528, 9001

NEMA ICS10, MG1, 250, ICS6, AB1

ANSI

ANSI C62.41

# **Powering Ahead**

Generac ensures superior quality by designing and manufacturing most of its generator components, such as enclosures. control alternators. systems and communications software. Generac also makes its own spark-ignited engines, and you'll find them on every Generac gaseous-fueled generator. We engineer and manufacture them from the block up — all at our facilities throughout Wisconsin. Applying natural gas and LP-fueled engines to generators requires advanced engineering expertise to ensure reliability, durability and necessary performance. By designing specifically for these dry, hotter-burning fuels, the engines last longer and require less maintenance. Building our own engines also means we control every step of the supply chain and delivery process, so you benefit from single-source responsibility.

Plus, Generac Industrial Power's distribution network provides all parts and service so you don't have to deal with third-party suppliers. It all leads to a positive owner experience and higher confidence level. Generac sparkignited engines give you more options in commercial and industrial generator applications as well as extended run time from utility-supplied natural gas. Generac International Products

# **STANDARD FEATURES**

#### **ENGINE SYSTEM**

- Oil Drain Extension
- Heavy Duty Air Cleaner
- Fan Guard
- Stainless Steel Flexible Exhaust Connection
- Factory Filled Oil and Coolant
- Critical Exhaust Silencer (Enclosed Only)

#### **Fuel System**

- Fuel Line NPT Connection
- Primary and Secondary Fuel Shutoff

#### **Cooling System**

- Closed Coolant Recovery System
- UV/Ozone Resistant Hoses
- Factory-Installed Radiator
- 50/50 Ethylene Glycol Antifreeze

#### **Electrical System**

- Battery Charging Alternator
- Battery Cables
- Battery Tray
- Rubber-Booted Engine Electrical Connections
- Solenoid Activated Starter Motor

#### **ALTERNATOR SYSTEM**

- GENprotect<sup>™</sup>
- Class H Insulation Material
- 2/3 Pitch
- Skewed Stator
- Brushless Excitation
- Sealed Bearing
- Amortisseur Winding
- Full Load Capacity Alternator

#### **GENERATOR SET**

GENERAC

- Internal Genset Vibration Isolation
- Separation of Circuits High/Low Voltage

INDUSTRIAL

- Separation of Circuits Multiple Breakers
- Wrapped Exhaust Piping (Enclosed Only)
- Standard Factory Testing
- 2 Year Limited Warranty (Standby Rated Units)
- 1 Year Limited Warranty (Prime Rated Units)
- Silencer Mounted in the Discharge Hood (Enclosed Only)

#### **ENCLOSURE (If Selected)**

- Rust-Proof Fasteners with Nylon Washers to Protect Finish
- High Performance Sound-Absorbing Material (Sound Attenuation Enclosures)
- Gasketed Doors
- Stamped Air-Intake Louvers
- Upward Facing Discharge Hoods (Radiator and Exhaust)
- Stainless Steel Lift Off Door Hinges
- Stainless Steel Lockable Handles
- RhinoCoat<sup>™</sup> Textured Polyester Powder Coat Paint

#### **CONTROL SYSTEM**



#### Digital H Control Panel—Dual 4x20 Display

#### **Program Functions**

- Programmable Crank Limiter
- 7-Day Programmable Exerciser
- Special Applications Programmable Logic Controller
- RS-232/485 Communications
- 3-Phase Sensing Digital Voltage Regulator
- 2-Wire Start Capability
- Date/Time Fault History (Event Log)
- Isochronous Governor Control
- Waterproof/Sealed Connectors
- Audible Alarms and Shutdowns
- Not in Auto (Flashing Light)

- Auto/Off/Manual Switch
- E-Stop (Red Mushroom-Type)
- NFPA110 Level I and II (Programmable)
- Customizable Alarms, Warnings, and Events
- Modbus<sup>®</sup> Protocol
- Predictive Maintenance Algorithm
- Sealed Boards
- Password Parameter Adjustment Protection
- Single Point Ground
- 16 Channel Remote Trending
- 0.2 msec High Speed Remote Trending
- Alarm Information Automatically Annunciated on the Display

#### Full System Status Display

- Power Output (kW)
- Power Factor
- kW Hours, Total, and Last Run
- Real/Reactive/Apparent Power
- All Phase AC Voltage
- All Phase Currents
- Oil Pressure
- Coolant Temperature
- Coolant Level

- Engine Speed
- Battery Voltage
- Frequency

#### Alarms and Warnings

- Oil Pressure
- Coolant Temperature
- Coolant Level
- Low Fuel Pressure Alarm
- Engine Overspeed
- Battery Voltage
- Alarms and Warnings Time and Date Stamped
- Snap Shots of Key Operation Parameters During Alarms and Warnings

Alarms and Warnings Spelled Out (No Alarm Codes)

50 Hz SPEC SHEET

2 of 6

INDUSTRIAL SPARK-IGNITED GENERATOR SET

Generac International Products

# **CONFIGURABLE OPTIONS**

#### **ENGINE SYSTEM**

- Engine Coolant Heater
- Oil Heater
- Air Filter Restriction Indicator
- Stone Guard (Open Set Only)
- Critical Exhaust Silencer (Open Set Only)

#### **ELECTRICAL SYSTEM**

○ 10A Battery Charger

#### **ALTERNATOR SYSTEM**

- Alternator Upsizing
- Anti-Condensation Heater
- Tropical Coating

#### **CIRCUIT BREAKER OPTIONS**

- Main Line Circuit Breaker
- 2nd Main Line Circuit Breaker
- Shunt Trip and Auxiliary Contact
- Electronic Trip Breaker

#### **GENERATOR SET**

- GenLink<sup>®</sup> Communications Software (English Only)
- Extended Factory Testing (3-Phase Only)
- 8 Position Load Center

#### ENCLOSURE

- Weather Protected Enclosure
- Level 1 Sound Attenuation
- Level 2 Sound Attenuation
- Steel Enclosure
- $\,\circ\,$  Aluminum Enclosure
- Up to 200 MPH Wind Load Rating (Contact Factory for Availability)
- $\,\circ\,$  AC/DC Enclosure Lighting Kit
- Door Open Alarm Switch

#### **CONTROL SYSTEM**

- 21-Light Remote Annunciator
- Remote Relay Assembly (8 or 16)
- Oil Temperature Indicator with Alarm
- Remote E-Stop (Break Glass-Type, Surface Mount)
- Remote E-Stop (Red Mushroom-Type, Surface Mount)
- Remote E-Stop (Red Mushroom-Type, Flush Mount)
- $\circ~$  Remote Communication Modem
- 10A Run Relay
- Ground Fault Indication and Protection Functions

## ENGINEERED OPTIONS

#### **ENGINE SYSTEM**

- Coolant Heater Ball Valves
- $\circ~$  Fluid Containment Pan

#### **ALTERNATOR SYSTEM**

○ 3rd Breaker System

#### **CONTROL SYSTEM**

- Spare Inputs (x4) / Outputs (x4)
- Battery Disconnect Switch

#### **GENERATOR SET**

- Special Testing
- Battery Box

#### ENCLOSURE

Motorized Dampers





Generac International Products

# **APPLICATION AND ENGINEERING DATA**

#### **ENGINE SPECIFICATIONS**

#### General

Make	Generac
Cylinder #	8
Туре	V
Displacement - L (in <sup>3</sup> )	5.4 (329.53)
Bore - mm (in)	90.17 (3.55)
Stroke - mm (in)	105.992 (4.17)
Compression Ratio	9.0:1
Intake Air Method	Naturally Aspirated
Number of Main Bearings	4
Connecting Rods	Forged Steel
Cylinder Head	Aluminum
Cylinder Liners	No
Ignition	Single Fire
Piston Type	Aluminum Alloy
Crankshaft Type	Nodular Iron
Lifter Type	Hydraulic
Intake Valve Material	Steel Alloy
Exhaust Valve Material	Hardened Steel
Hardened Valve Seats	Yes

#### Cooling System

Cooling System Type	Pressurized Closed Recovery
Fan Type	Pusher
Fan Speed - rpm	1,789
Fan Diameter - mm (in)	508 (20)

#### Fuel System

Fuel Type	Natural Gas, Propane Vapor
Carburetor	Down Draft
Secondary Fuel Regulator	Standard
Fuel Shut Off Solenoid	Standard
Operating Fuel Pressure - kPa (in H <sub>2</sub> O)	2.0 - 3.5 (8 - 14)

#### Engine Electrical System

System Voltage	12 VDC
Battery Charger Alternator	Standard
Battery Size	See Battery Index 0161970SBY
Battery Voltage	12 VDC
Ground Polarity	Negative

#### Engine Governing

Governor	Electronic
Frequency Regulation (Steady State)	$\pm 0.25\%$
Lubrication System	

Oil Pump Type	Gear
Oil Filter Type	Full-Flow Spin-On Cartridge
Crankcase Capacity - L (qt)	5.7 (6)

# ALTERNATOR SPECIFICATIONS

Standard Model	Generac 390 mm
Poles	4
Field Type	Revolving
Insulation Class - Rotor	Н
Insulation Class - Stator	Н
Total Harmonic Distortion	<5% (3-Phase)
Telephone Interference Factor (TIF)	<50

Standard Excitation	Synchronous Brushless
Bearings	Sealed Ball
Coupling	Direct via Flexible Disc
Prototype Short Circuit Test	Yes
Voltage Regulator Type	Full Digital
Number of Sensed Phases	All
Regulation Accuracy (Steady State)	±0.25%



INDUSTRIAL POWER

# **OPERATING DATA**

Generac International Products

#### **POWER RATINGS - NATURAL GAS/PROPANE VAPOR**

	S	tandby	Prime		
Single-Phase 110/220 VAC @1.0pf	28 kVA/28 kW	Amps: 127	25 kVA/25 kW	Amps: 114	
Three-Phase 231/400 VAC @0.8pf	35 kVA/28 kW	Amps: 51	32 kVA/25 kW	Amps: 45	

#### **STARTING CAPABILITIES (sKVA)**

							31.04 43.	Voltage Di	P						
			231/	400 VAC							110	/220 VAC			
Alternator	kVA	10%	15%	20%	25%	30%	35%	Alternator	kVA	10%	15%	20%	25%	30%	35%
Standard	35	20	30	40	50	60	70	Standard	35	12	18	24	29	35	41
Upsize 1	40	22	34	45	56	67	79	Upsize 1	40	13	20	27	33	40	47
Upsize 2	50	28	43	57	71	85	100	Upsize 2	50	17	26	34	42	51	59
Upsize 3	60	35	52	69	86	104	121	Upsize 3	60	21	31	41	51	61	72

sKVA vs. Voltage Din

#### **FUEL CONSUMPTION RATES\***

Natur	al Gas – m³/hr (ft³/hı	·)	Propar	ne Vapor - m³/hr (ft³/	hr)
Percent Load	Standby	Prime	Percent Load	Standby	Prime
25%	5.9 (209)	5.3 (188)	 25%	2.0 (70)	1.8 (63)
50%	10.2 (359)	9.2 (323)	 50%	3.4 (120)	3.1 (108)
75%	13.7 (484)	12.3 (436)	 75%	4.6 (162)	4.1 (145)
100%	16.9 (598)	15.2 (538)	 100%	6.2 (219)	5.6 (197)

\* Fuel supply installation must accommodate fuel consumption rates at 100% load.

#### COOLING

	Standby	Prime
m <sup>3</sup> /min (ft <sup>3</sup> /min)	55.8 (1,968)	55.8 (1,968)
lpm (gpm)	117 (31)	117 (31)
L (gal)	11.36 (3)	11.36 (3)
BTU/hr (kPa)	119,520 (35.0)	99,202 (29.1)
°C (°F)	50 (122)	50 (122)
	See Bulletin No.	019927ASSD
kPa (in H <sub>2</sub> 0)	0.12 (0.5)	0.12 (0.5)
	lpm (gpm) L (gal) BTU/hr (kPa) °C (°F)	m³/min (ft³/min) 55.8 (1,968)   lpm (gpm) 117 (31)   L (gal) 11.36 (3)   BTU/hr (kPa) 119,520 (35.0)   °C (°F) 50 (122)   See Bulletin No.

#### **COMBUSTION AIR REQUIREMENTS**

				Standby P	rime		
	FI	Flow at Rated Power m <sup>3</sup> /min (cfm)		2.0 (68) 1.9	0 (64)		
ENGINE				EXHAUST			
		Standby	Prime			Standby	Prime
Rated Engine Speed	rpm	1,500	1,500	Exhaust Flow (Rated Output)	m <sup>3</sup> /min (cfm)	5.8 (203)	5.5 (191)
Horsepower at Rated kW	hp	43	34	Maximum Exhaust Backpressure	kPa (InHg)	5.1 (1.5)	5.1 (1.5)
Piston Speed	m/min (ft/min)	318 (1,042)	318 (1,042)	Exhaust Temp (Rated Output - Post Silencer)	°C (°F)	442 (828)	406 (762)
BMEP	kPa (psi)	476 (69)	455 (66)				

Deration – Operational characteristics consider maximum ambient conditions. Derate factors may apply under atypical site conditions.

Please consult a Generac Power Systems Industrial Dealer for additional details. All performance ratings in accordance with ISO3046, BS5514, ISO8528, and DIN6271 standards. Standby - See Bulletin 0187500SSB

Prime - See Bulletin 0187510SSB

S
Z
0
Ð

PEC SHEET

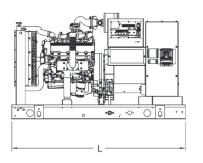
5 of 6

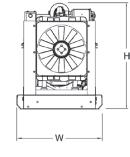


INDUSTRIAL SPARK-IGNITED GENERATOR SET

Generac International Products

## **DIMENSIONS AND WEIGHTS\***

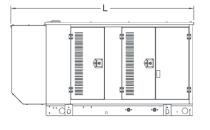





#### **OPEN SET (Includes Exhaust Flex)**

L x W x H - mm (in) Weight - kg (lbs)

1,930.0 (76.0) x 949.9 (37.4) x 1,193.8 (47.0) 714 (1,575)

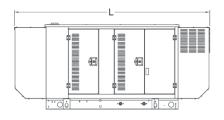


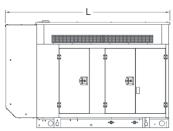


#### **STANDARD ENCLOSURE**

L x W x H - mm (in) Weight - kg (lbs)

2,408.9 (94.8) x 965.1 (38.0) x 1,258.1 (49.5) Steel: 952 (2,100) Aluminum: 795 (1,754)





				H
	- ,		IJ. D	,
-		W-	 	

#### **LEVEL 1 ACOUSTIC ENCLOSURE**

Lх	W	хŀ	-	mm	(in)
We	iah	1t -	ka	(lbs	)

2,857.1 (112.5) x 965.1 (38.0) x 1,258.1 (49.5) Steel: 970 (2,140) Aluminum: 801 (1,767)



### **LEVEL 2 ACOUSTIC ENCLOSURE**

L x W x H - mm (in)	2,407.0 (94.8) x 965.1 (38.0) x 1,573.9 (62.0)
Weight - kg (lbs)	Steel: 1,056 (2,328) Aluminum: 830 (1,831)

\* All measurements are approximate and for estimation purposes only.

YC	YOUR FACTORY RECOGNIZED GENERAC INDUSTRIAL DEALER					ALER

Specification characteristics may change without notice. Please contact a Generac Power Systems Industrial Dealer for detailed installation drawings.